

soft starter-ATS22control 220V-power 230V(7.5kW)/400...440V(15kW)

ATS22D32Q

Main

Range of product	Altistart 22			
Product or component type	Soft starter			
Product destination	Asynchronous motors			
Product specific application	Pumps and fans			
Component name	ATS22			
Network number of phases	3 phases			
[Us] rated supply voltage	230440 V - 1510 %			
Motor power kW	wer kW 15 kW 400 V 15 kW 440 V 7.5 kW 230 V			
Factory setting current 28.5 A				
Power dissipation in W	44 W for standard applications			
Utilisation category	AC-53A			
Type of start	Start with torque control (current limited to 3.5 ln)			
IcL starter rating	32 A for connection in the motor supply line for standard applications			
IP degree of protection	IP20			

Complementary

Assembly style	With heat sink			
Function available	Internal bypass			
Supply voltage limits	195484 V			
Supply frequency	5060 Hz - 1010 %			
Network frequency	4566 Hz			
Device connection	In the motor supply line To the motor delta terminals			
[Uc] control circuit voltage	230 V - 1510 % 50/60 Hz			
Control circuit consumption	20 W			
Discrete output number	2			
Discrete output type Relay outputs R1 230 V running, alarm, trip, stopped, not stopped, starting, ready C/O Relay outputs R2 230 V running, alarm, trip, stopped, not stopped, starting, ready C/O				
Minimum switching current 100 mA at 12 V DC (relay outputs)				

Maximum switching current	5 A 250 V AC resistive 1 relay outputs 5 A 30 V DC resistive 1 relay outputs 2 A 250 V AC inductive 0.4 20 ms relay outputs 2 A 30 V DC inductive 7 ms relay outputs				
Discrete input number	3				
Discrete input type	(LI1, LI2, LI3) logic, 5 mA 4.3 kOhm				
Discrete input voltage	24 V <= 30 V				
Discrete input logic	Positive logic LI1, LI2, LI3 at State 0: < 5 V and <= 2 mA at State 1: > 11 V, >= 5 mA				
Output current	0.41 lcl adjustable				
PTC probe input	750 Ohm				
Communication port protocol	Modbus				
Connector type	1 RJ45				
Communication data link	Serial				
Physical interface	RS485 multidrop				
Transmission rate	4800, 9600 or 19200 bps				
Installed device	31				
Protection type	Phase failure: line Thermal protection: motor Thermal protection: starter				
Marking	CE				
Type of cooling	Forced convection				
Operating position	Vertical +/- 10 degree				
Height	265 mm				
Width	130 mm				
Depth	169 mm				
Net weight	7 kg				
Motor power range AC-3	711 kW at 200240 V 3 phases 1525 kW at 380440 V 3 phases				
Motor starter type Soft starter					
Environment					
Electromagnetic compatibility	Conducted and radiated emissions level A conforming to IEC 60947-4-2 Damped oscillating waves level 3 conforming to IEC 61000-4-12 Electrostatic discharge level 3 conforming to IEC 61000-4-2 Immunity to electrical transients level 4 conforming to IEC 61000-4-4 Immunity to radiated radio-electrical interference level 3 conforming to IEC 61000-4-3 Voltage/current impulse level 3 conforming to IEC 61000-4-5				
Standards	andards EN/IEC 60947-4-2				
Dungland and the stines	0007				

Electromagnetic compatibility	Conducted and radiated emissions level A conforming to IEC 60947-4-2 Damped oscillating waves level 3 conforming to IEC 61000-4-12 Electrostatic discharge level 3 conforming to IEC 61000-4-2 Immunity to electrical transients level 4 conforming to IEC 61000-4-4 Immunity to radiated radio-electrical interference level 3 conforming to IEC 61000-4-3 Voltage/current impulse level 3 conforming to IEC 61000-4-5				
Standards	EN/IEC 60947-4-2				
Product certifications	GOST C-Tick UL CCC CSA				
bration resistance 1 gn (f= 13200 Hz) conforming to EN/IEC 60068-2-6 1.5 mm (f= 213 Hz) conforming to EN/IEC 60068-2-6					
Shock resistance	15 gn for 11 ms conforming to EN/IEC 60068-2-27				
Noise level	45 dB				
Pollution degree	Level 2 conforming to IEC 60664-1				
Relative humidity 095 % without condensation or dripping water conforming to EN/IEC 60068-2-3					
Ambient air temperature for -1040 °C (without derating) operation -1040 °C (without derating 2.2 % per °C)					
Ambient air temperature for -2570 °C storage					

Operating altitude	<= 1000 m without derating > 1000< 2000 m with current derating of 2.2 % per additional 100 m			
Packing Units				
Unit Type of Package 1	PCE			
Number of Units in Package 1	1			
Package 1 Weight	5.652 kg			
Package 1 Height	22 cm			
Package 1 width	27 cm			
Package 1 Length	33.5 cm			
Unit Type of Package 2	P06			
Number of Units in Package 2	10			
Package 2 Weight	69.52 kg			
Package 2 Height	73.5 cm			
Package 2 width	80 cm			
Package 2 Length	60 cm			
Offer Sustainability				
Sustainable offer status	Green Premium product			
REACh Regulation	REACh Declaration			
EU RoHS Directive	Pro-active compliance (Product out of EU RoHS legal scope) EU RoHS Declaration			
Mercury free	Yes			
RoHS exemption information	Yes			
China RoHS Regulation	China RoHS declaration			
Environmental Disclosure	Product Environmental Profile			
Circularity Profile	End of Life Information			
WEEE	The product must be disposed on European Union markets following specific waste collection and never end up in rubbish bins			
California proposition 65	WARNING: This product can expose you to chemicals including: Lead and lead compounds, which is known to the State of California to cause cancer and birth defects or other reproductive harm. Fo more information go to www.P65Warnings.ca.gov			

Contractual warranty

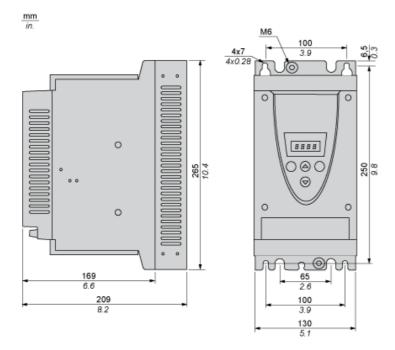
Warranty	18 months

ATS22D32Q

Dimensions Drawings

Frame Size A

Dimensions



ATS22D32Q

Mounting and Clearance

Precautions

Standards

The Altistart 22 soft starter is compliant with pollution Degree 2 as defined in NEMA ICS1-1 or IEC 60664-1.

For environment pollution degree 3, install the Altistart 22 soft starter inside a cabinet type 12 or IP54.

A DANGER

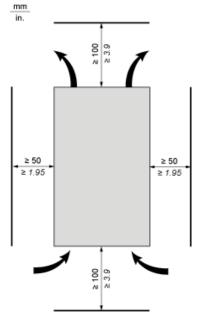
HAZARD OF ELECTRIC SHOCK, EXPLOSION, OR ARC FLASH

ATS22 soft starters are open devices and must be mounted in a suitable enclosure.

Failure to follow these instructions will result in death or serious injury.

Air Circulation

Leave sufficient free space to help the air required for cooling purposes to circulate from the bottom to the top of the unit.



Overheating

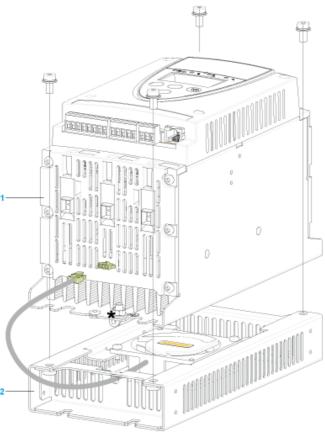
To avoid the soft starter to overheat, respect the following recommendations:

- Mount the Altistart 22 Soft Starter within ± 10° of vertical.
- Do not locate the Altistart 22 Soft Starter near heat radiating elements.
- Electrical current through the Altistart 22 Soft Starter will result in heat losses that must be dissipated into the ambient air immediately surrounding the
- If several soft starters are installed in a control panel, arrange them in a row. Do not stack soft starters. Heat generated from the bottom soft starter ca

Mounting and Clearance

Mounting

Connection Between the Fan and the Altistart 22 Soft Starter



- 1 Altistart 22 Soft Starter
- 2 Fa

ATS22D32Q

Mounting and Clearance

Wall mounted or Floor-standing Enclosure with IP 23 Degree of protection

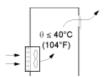
Introduction

To help proper air circulation in the soft starter, grilles and forced ventilation can be installed.

Ventilation Grilles



Forced Ventilation Unit

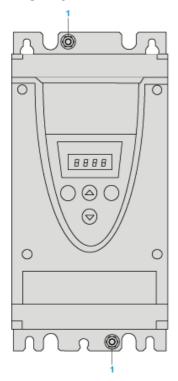


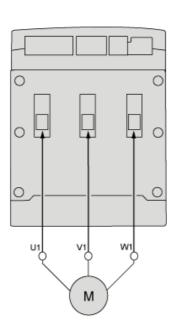
ATS22D32Q

Connections and Schema

Power Terminal

Cage Style





1 Ground connection

Power connections, minimum and maximum wiring capabilities, tightening torque

			IEC cable	UL cable
Power supply and output to motor	Size/gauge	min	2.5 mm	12 AWG
		max	16 mm	4 AWG
	Tightening torque	min	3 N.m	26.25 lb.in
		max	3 N.m	26.25 lb.in
	Strip length		10 mm	0.4 in.

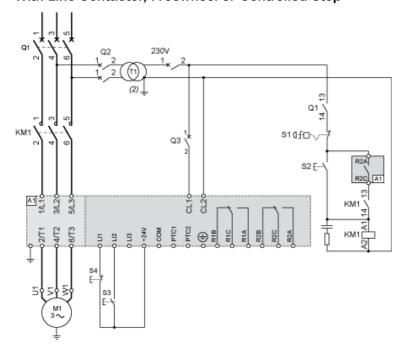
Power connections, minimum required wiring section

IEC cable	UL cable
mm² (Cu 70°C/158°F) (1)	AWG (Cu 75°C/167°F) (1)
6	8

Connections and Schema

230 Vac control, logic Inputs (LI) 24 Vdc, 3-wire control

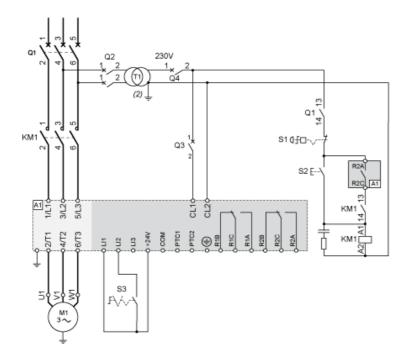
With Line Contactor, Freewheel or Controlled Stop



ATS22D32Q

Connections and Schema

230 Vac control, logic Inputs (LI) 24 Vdc, 2-wire control, freewheel stop



ATS22D32Q

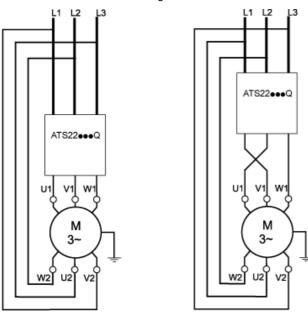
Connections and Schema

Connection in the motor delta winding in series with each winding

Wiring

ATS22 soft starters connected to motors with the delta connections can be inserted in series in the motor windings.

The following wiring requieres particular attention. It is documented in the Altistart 22 Soft start - soft stop unit user manual. Please contact Schneider Electric commercial organisation for further informations.



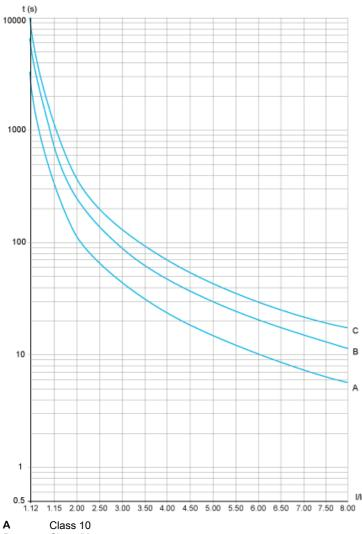
Example

A 400 V - 110 kW motor with a line current of 195 A (nominal current for the delta connection). The current in each winding is equal to 195/1.5 or 130 A. The rating is determined by selecting the soft starter with a permanent nominal current (ICL) just above this current.

Performance Curves

Motor Thermal Protection - Cold Curves

Curves



B Class 10 C Class 30

Trip time for a Standard Application (Class 10)

3.5 ln 32 s

Trip time for a Severe Application (Class 20)

3.5 ln 63 s

Trip time for a Severe Application (Class 30)

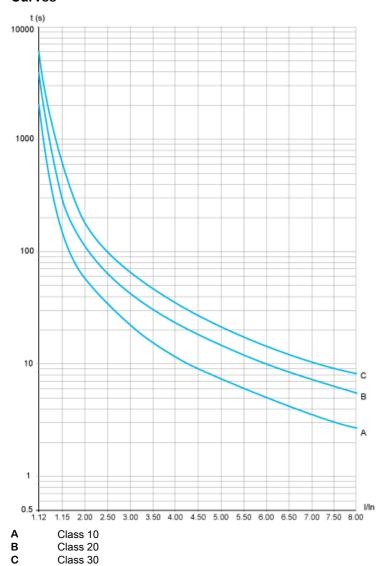
3.5 ln 95 s

ATS22D32Q

Performance Curves

Motor Thermal Protection - Warm Curves

Curves



Trip time for a Standard Application (Class 10)

•	• •	`	•
3.5 ln			
16 s			

Trip time for a Severe Application (Class 20)

3.5 ln	
32 s	

Trip time for a Severe Application (Class 30)

3.5 ln	
48 s	